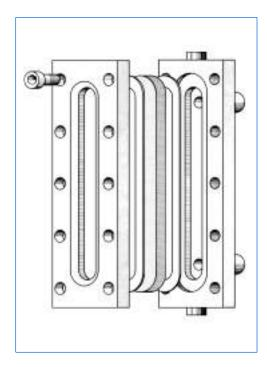




Rectangular sightglass fitting, series RSGRR, size 250, with reflex glass



Rectangular sightglass fittings TÜV-approved Series RSG / RSGR / RSGRR Sizes 170 - 1000

Application:

Rectangular VETROLUX® sightglasses of the series RSG / RSGR / RSGRR may be used to observe the interior of reactors, columns, silos, vessels, storage tanks and pipelines. They serve mainly as liquid level gauges. The are delivered ready to be welded into or onto a vessel wall, complete with the appropriate seals, glass plates, and cover fastenings.

Operating conditions:

Nominal pressure 16 bar

Vacuum

Note: The nominal pressure indicated refers to the design base of the sightglass. When welded into the vessel concerned, the base frame becomes part of the vessel wall. It is necessary, therefore, that appropriate strength calculations are made on all vessels concerned with respect to the design pressure and size of the vessel and in accordance with the relevant design code. If found to be necessary, reinforcement of the vessel wall has to be carried out.

Operating temperatures:

100 °C max. with sodium silicate glass to DIN 8903 243 °C max. with borosilicate glass to DIN 7081

Note: The above indicated temperatures refer to the use of unprotected glass plates, with no protective mica sheets.

Standard materials:

RSt 37-2 or HII (boiler plate) / AISI 316 Ti stainless steel Base frame:

Cover frame:

Glass plate: Toughened sodium silicate glass to DIN 8903 (max. 100 °C) Toughened borosilicate glass to DIN 7081 (max. 243 °C)

Gaskets: KLINGERsil C4400 / Neoprene

PTFE / Viton

Cover fastenings: Steel, quality 8.8 / Stainless steel

Other materials on request.

Certificates:

To be supplied against extra charge to DIN EN 10204.

- Version with closed base frame (drawing left) to be used as an external liquid level gauge with top and bottom pipe connections. For this application, the base frame will be supplied appropriately drilled and tapped.
- Radiused base frame to suit vessel wall
- Clear (transparent) glass plate
- Alternative versions in shape and size

The TÜV approval does not apply to the base flange as this is considered as part of the vessel wall after welding. Standard delivery includes a reflex (fluted) glass plate. In circumstances where a clear (transparent) glass plate is required, this must be clearly stated at the time of enquiry.

After welding into the vessel, the base frame should be checked to ensure that the sealing surface is flat and has not become distorted to avoid possible leakage under pressure and / or breakage of the glass plate during tightening of the cover frame bolts. This process should be carried out in several steps and progressively alternating between each pair of opposite bolts from one end of the frame to the other! Tighten first little, then repeat the operation.

Type designation:

Series RSG: Series RSGR: Base and cover frame in steel RSt 37-2

Base frame in AISI 316 Ti and cover frame in RSt 37-2

Series RSGRR: Base and cover frame in AISI 316 Ti

Ordering example:

piece rectangular sightglass, base frame in AISI 316 Ti, cover frame in RSt 37length 350 mm, glass plate in sodium silicate glass to DIN 8903, fluted (Reflex), gasket product side PTFE, cover side Neoprene, cover fastenings 8.8 zinked: piece type RSGR-350, 1.4571 - PTFE - 8903 R - Neoprene - RSt 37-2 - 8.8 zink.

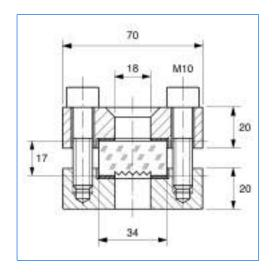


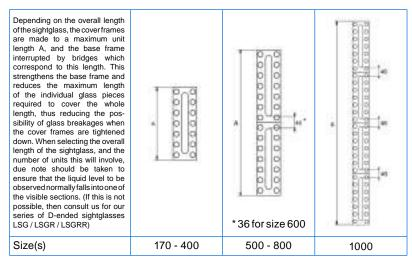
MAX MÜLLER AG

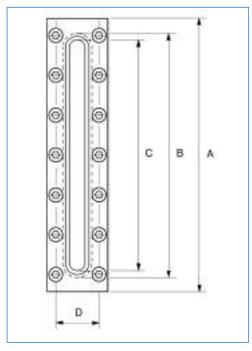
Your reliable and efficient partner in sightglasses. Perfect, thoroughly engineered solutions from one hand! Always an interesting, technically advanced idea ahead!



Survey of standard types **Dimensions**







	Туре	Size	Length A	Number of units	Free view	Glass- length	Bolt	
					С	В	number	D
	RSG RSGR RSGRR	170	170	1	124	140	8	50
	RSG RSGR RSGRR	250	250	1	204	220	10	50
	RSG RSGR RSGRR	300	300	1	264	280	14	50
	RSG RSGR RSGRR	350	350	1	304	320	16	50
	RSG RSGR RSGRR	400	400	1	354	370	18	50
	RSG RSGR RSGRR	500	500	2	2 x 204	2 x 220	20	50
	RSG RSGR RSGRR	600	600	2	2 x 264	2 x 280	28	50
	RSG RSGR	700	700	2	2 x 304	2 x 320	32	50

RSGRR RSG

RSGR

RSGRR RSG **RSGR**

RSGRR

800

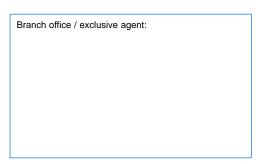
1000

800

1000

2

4



All dimensions in mm. Subject to changes without preliminary notice.



2 x 354

4 x 204

2 x 370

4 x 220

Hagmattstrasse 19 · CH - 4123 Allschwil / Switzerland Telephone +41 61 487 92 92 • Telefax +41 61 487 92 99 www.maxmuellerag.com E-Mail: blt@maxmuellerag.com

Weight

(kg)

2,70

4,40

5,00

6,00

7,00

9,10

10,50

12,00

14,00

17,00

50

50

36

40